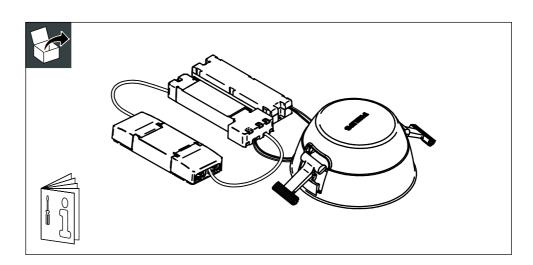
PHILIPS

GreenSpace emergency

DN460B, DN461B DN470B, DN471B







220 V 240 V 50 Hz 60 Hz







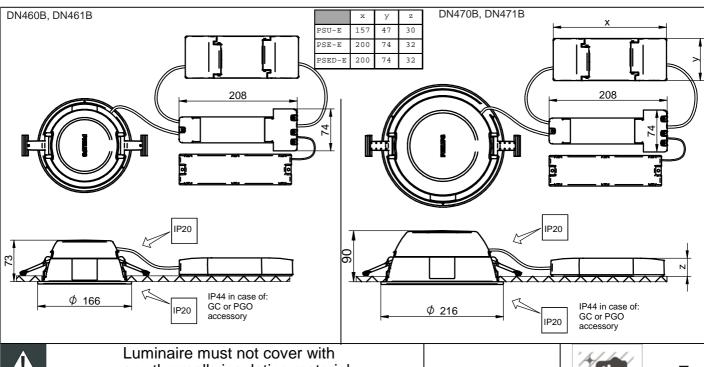


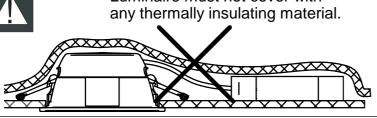






		Color temperature [K]	Pnom [W]	P _{max} [W]	kg		UGR
DN460B	LED11S	830, 840	14	15,4	1,26	150	22
DN461B	LED11S	830, 840	14	15,4	1,26	150	19
DN470B	LED20S	830, 840	21,6	23,8	2,13	200	22
DN471B	LED20S	830, 840	21,6	23,8	2,13	200	19
DN470B	LED30S	830, 840	31,2	34,4	2,13	200	22
DN471B	LED30S	830, 840	31,2	34,4	2,13	200	19



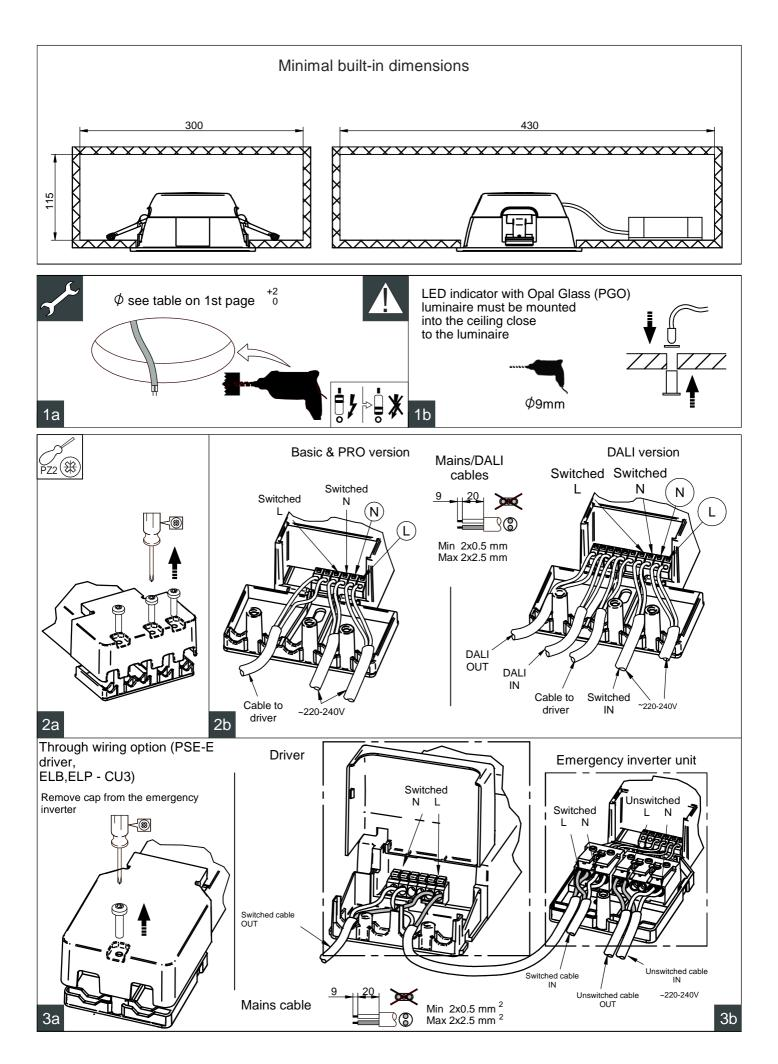


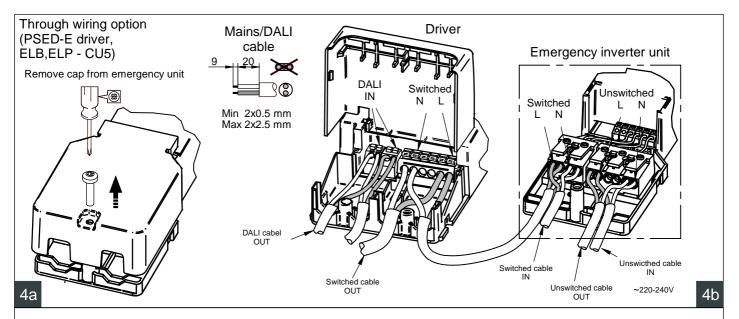
The light source contained in this luminaire shall only be replaced by the manufacturer or his service agent or similar qualified person!



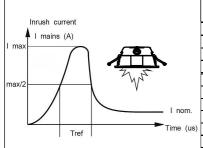


Only with soft clothes! Do not push hard!





Xitanium 20W/m 0.15-0.5A 54V 230V (PSU-E)		Xitanium 20W WH 0.15-0.5A 54V Is (PSE-E)		Xitanium 36W/m 0.3-1.05A 54V 230V (PSU-E)		Xitanium 36W WH 0.3-1.05A 54V Is (PSE-E)	
Lum. Pack	Inom. (A)	Lum. Pack	Inom. (A)	Lum. Pack	Inom. (A)	Lum. Pack	Inom. (A)
LED11S	0,058	LED11S	0,058	LED30S	0,129	LED30S	0,129
LED20S	0,089	LED20S	0,089				
lmax. (A)	18	Imax. (A)	15,8	lmax. (A)	18	lmax. (A)	16
Tref. (ms)	0,25	Tref. (ms)	0,224	Tref. (ms)	0,25	Tref. (ms)	0,216
МСВ	Max. Products (pcs)*	МСВ	Max. Products (pcs)*	MCB	Max. Products (pcs)*	МСВ	Max. Products (pcs)*
B-10A	21	B-10A	22	B-10A	21	B-10A	22
B-16A	34	B-16A	36	B-16A	34	B-16A	36
C-10A	35	C-10A	37	C-10A	35	C-10A	37
C-16A	57	C-16A	61	C-16A	57	C-16A	61



34% (410 Lm - LED11S),

TCI Driver Minijolly LC 20 1-10V TCI Driver JOLLY HV 25 1-10V TCI Driver JOLLY US 32 1-10V			.15-0.5A 54V TD/ls CL 230V , PSED-VLC-E)	Xitanium 36W WH 0.3-1A 54V TD/ls CL 230V (PSED-E, PSED-VLC-E)		
(PSE-E D7)		Lum. Pack	Inom. (A)	Lum. Pack	Inom. (A)	
Lum. Pack	Inom. (A)	LED11S	0,058	LED30S	0,129	
LED11S	0,058	LED20S	0,089			
LED20S	0,089	223200	5,005			
LED30S	0,129		•			
Imax. (A)	5	Imax. (A)	20,4	Imax. (A)	20,4	
Tref. (ms)	0,05	T _{ref.} (ms)	0,195	T _{ref.} (ms)	0,195	
МСВ	Max. Products (pcs)*	MCB	Max. Products (pcs)*	MCB	Max. Products (pcs)*	
B-10A	31	B-10A	15	B-10A	15	
B-16A	50				+	
C-10A	52	B-16A	24	B-16A	24	
C-16A	85	C-10A	24	C-10A	24	
		C-16A	40	C-16A	40	

Light output in emergency operation mode (UGR22): BLF:

19% (400 Lm - LED20S) 12% (390 Lm - LED30S) Light output in emergency operation mode (UGR19):
BLF:
34% (390Lm - LED11S) 19% (380 Lm - LED20S)

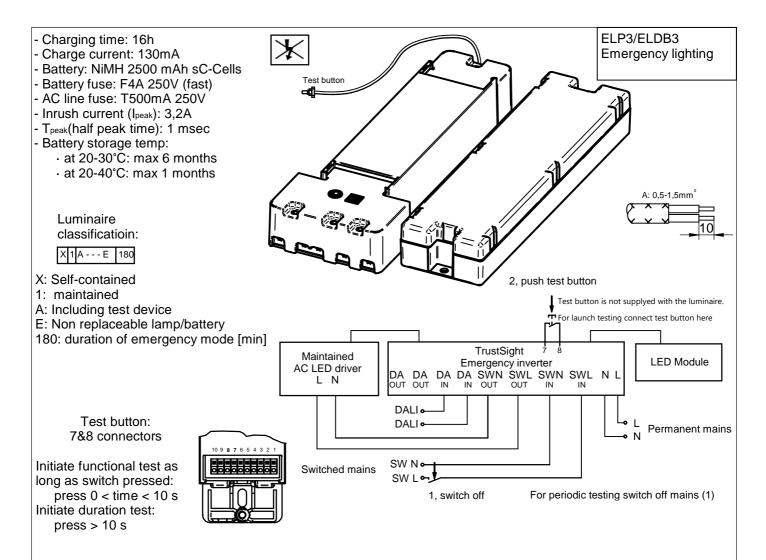
Polar intensity diagram
120°
180°
120°
90°
60°
60°
30°

12% (370 Lm - LED30S)

Polar intensity diagram

120°
180°
120°
90°
60°

30°
0°



To assure the lighting quality of this unique LED lighting concept there are only a few instructions regarding the maintenance of this LED luminaire:

- Do not touch electronic components!
 - Electronic components maybe under high voltage.
- Do not stare into LED light beam.
- The luminaire shall be installed by a qualified electrician and wired in accordance with the latest IEE electrical regulations or the national requirements.
- The batteries have a life time expectancy of 4 years.
- After storage time has passed battery can be revitalize only once by full charging.

Periodic tests should be performed according to EN 50172:2004, clause 7.2.3 and 7.2.4. - Testing monthly and annually

- Each month the EL kit is running in emergency mode for 30 seconds (swithc off the luminaire and push the test button).

Light source must work

- Once a year similar test must performe but with whole duration of the authonomy (3hours)

Self-Test

- The TrustSight Pro and DALI versions are equipped with a self-test functionality according IEC 62034. At 28 days after power-up the TrustSight will perform a functional test of 30 seconds.

Every 6th test (after half year) will be a duration test. This test will run until the battery is empty and it will check if the capacity of the battery is sufficient to provide 3hrs emergency time. This will result in 2 full duration tests every year.

During the tests the battery and output is checked. During the duration test also the battery capacity is checked. In case of a failure, an error will be indicated by the indicator LED.

When scheduling a test (functional or duration test) the operation of the AC-driver is also checked. When the AC-driver is active, so normal lighting is on, the test will be postponed for a maximum of 3 days. When the AC-driver is off for at least 1 hour the test is started.